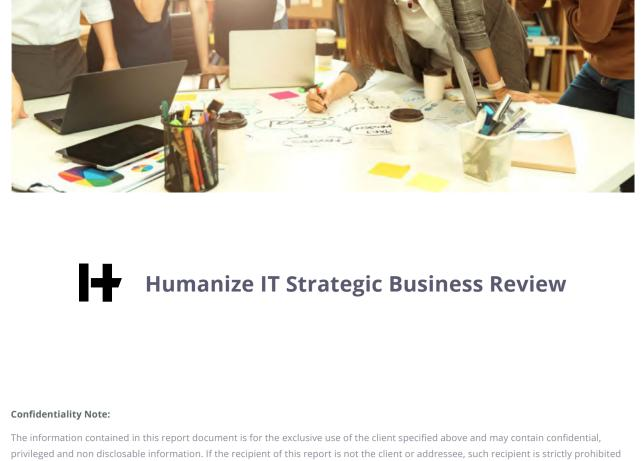
Clients > Humanize IT > Reports > HIT: Strategic Business Review

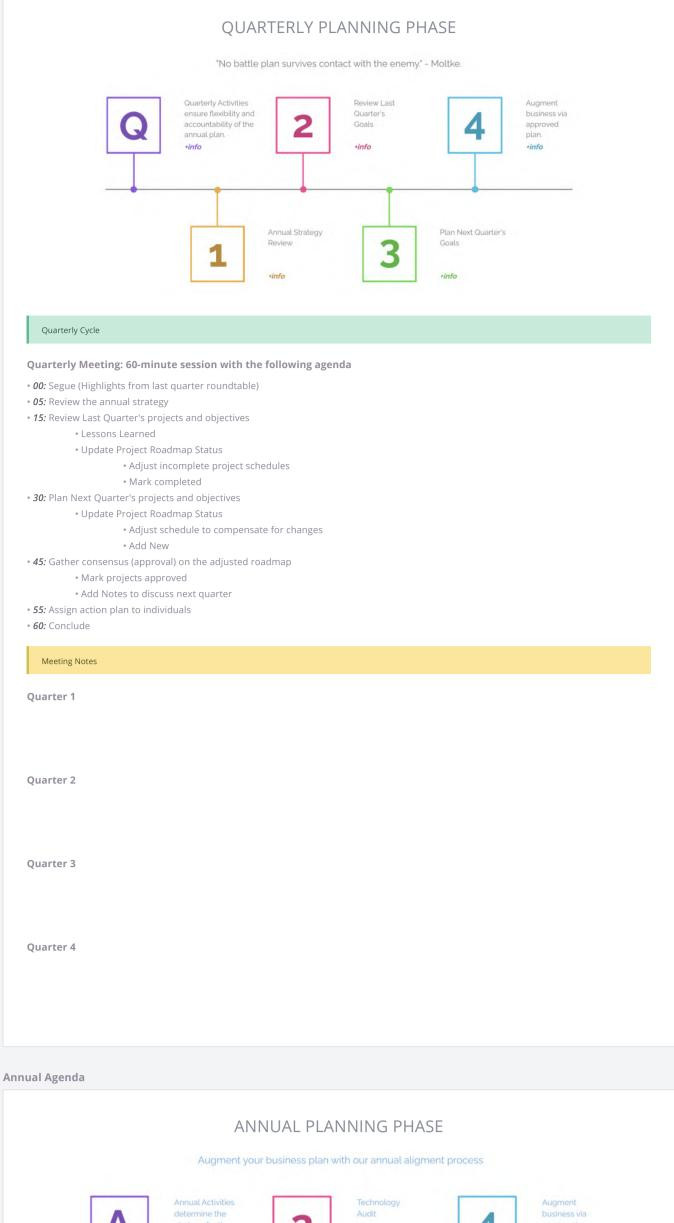
Main Report

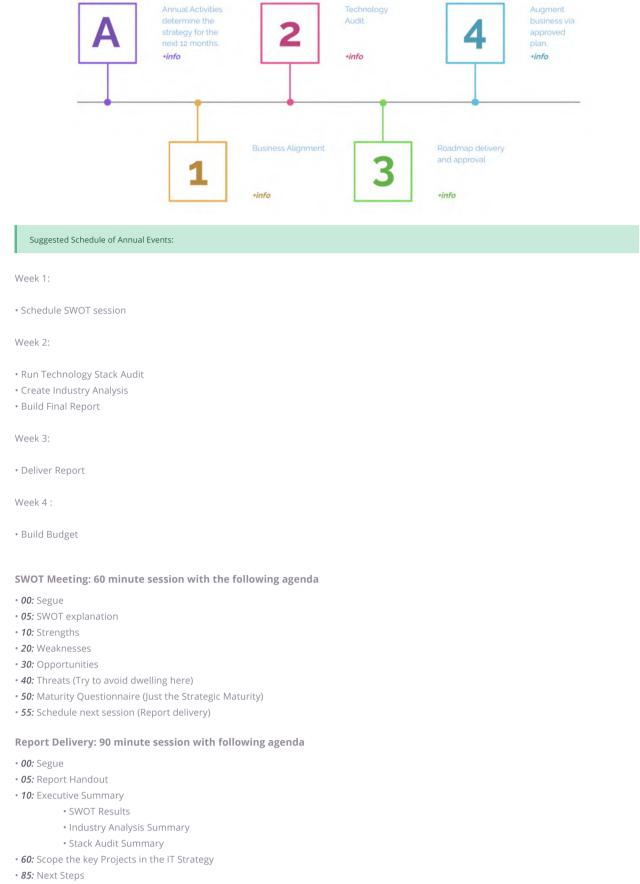
Cover Page



from reading, photocopying, distributing or otherwise using this report or its contents in any way.

Quarterly Agenda





Executive Overview

Executive Summar

Audit Result Overview

HIT: STRATEGIC BUSINESS REVIEW

Current State

Future State

Tools

Annual Activities Checklist

ARCHITECTURE

Current State

Measuring the technical maturity of a client is a matter of ensuring that your technology is working for your business each year.



Future State

| Technology Alignment | Current State | | | Future State |
|---|------------------------|----------------------|----------------------------|--|
| Statement (Describe) Has the Architecture been audited ir months. | n the last 12 | Current State | Future State | Recommendations |
| Note Comment | | | | |
| Tickets Add New Todo Item | | | | |
| SERVICE | | | | |
| Current State | | | | Future State |
| There are many lines of business applic the office suite we have a series of proc | | | | Service |
| Service Audit | Current State | | | Future State |
| Statement (Describe) Have we audited the Service delivery months? | / in the last 12 | Current State | Future State | Recommendations |
| Note Comment | | | | |
| Tickets Add New Todo Item | | | | |
| RISK | | | | |
| Current State | | | | Future State |
| With the growing threats facing the wor facing your organization as well as how | | | | Risk X |
| Cyber Security | Current State | | | Future State |
| Statement (Describe) Has a NIST Overview audit been com 12 months? | npleted in the last | Current State | Future State | Recommendations |
| Note Comment | | | | |
| Tickets Add New Todo Item | | | | |
| STRATEGY | | | | |
| Current State | | | | Future State |
| Below is a series of annual maturity que your base score through the year. Each can be checked off. NOTE: Add in servic | section increases yo | our maturity and m | ust be in place before it | Strategy where the second sec |
| Annual Strategy | Current State | | | Future State |
| Statement (Describe) Have we completed an Annual Strate | egic Session? | Current State | Future State | Recommendations |
| Note Comment | | | | |
| Tickets Add New Todo Item | | | | |
| QUARTERLY GOALS | | | | |
| Current State | | | | Future State |
| Each quarter we work through a checkli | st of activities to en | sure that your strat | egy is adapting to events. | |
| Quarter 1 | Current State | | | Future State |
| Statement (Describe) First Quarter QBR Architecture Tasks Complete | | Current State | Future State | Recommendations |
| Risk Tasks Complete Service Tasks Complete Note | | | | |

Comment

Tickets Add New Todo Item

| Quarter 2 | Current State | | | Future State |
|---|---------------|------------------|-----------------|-----------------|
| Statement(Describe)Second Quarter QBRArchitecture Tasks CompleteRisk Tasks CompleteService Tasks CompleteNoteCommentTickets | | Current State | Future State | Recommendations |
| Add New Todo Item | | | | |
| Quarter 3Statement(Describe)Third Quarter QBRArchitecture Tasks CompleteRisk Tasks CompleteService Tasks Complete | Current State | Current State | Future State | Future State |
| Note Comment Tickets Add New Todo Item | | | | |
| Quarter 4Statement(Describe)Fourth Quarter QBRArchitecture Tasks CompleteRisk Tasks CompleteService Tasks CompleteService Tasks CompleteNoteComment | Current State | Current State | Future State | Future State |
| Tickets Add New Todo Item Current State | | | | Future State |

Appendix

SWOT Analysis

| Strengths | Weaknesses |
|--------------------|------------|
| | |
| | |
| Opportunities | Threats |
| | |
| | |
| Meeting Attendees: | |
| | |
| | |

Learn Everything You Need to Use Managed Services Platform to Run World Class Client Review Meetings or QBRs

QBR Orientation Webinar

Request Demo



Humanize IT